

Babylonian Journal of Networking Vol.2024, **pp**. 31–44 DOI: <u>https://doi.org/10.58496/BJN/2024/005;</u> ISSN: 3006-5372 <u>https://mesopotamian.press/journals/index.php/BJN</u>



Research Article Using a Fuzzy Approach as an Assessment Method to Extend the Lifespan of Wireless Sensor Networks using the LEACH Protocol

Janan Farag Yonan ^{1,*}, ^(D), Ayser Hadi Oleiwi¹, ^(D)

¹ University of Information Technology and Communications (UOITC), Baghdad, Iraq.

ARTICLE INFO

ABSTRACT

Article History Received 21 Dec 2023 Accepted 15 Feb 2024 Published 10 Mar 2024

Keywords

Wireless Sensor Network (WSN)

energy efficiency

LEACH Protocol

fuzzy techniques

cluster selection network lifespan



Wireless sensor network is the term used to describe a network where network nodes are wirelessly configured to collect data from the real world. Node sensors depend on finite energy sources, such as batteries, because of the wireless configuration they have. If the battery-operated sensor of the node is not charged, it will be unable to carry out its intended function. If a specific amount of nodes fail, the network will cease to function. Several energy-efficient protocols were developed for Wireless Sensor Networks (WSN), including the LEACH Protocol. The LEACH protocol demonstrates a single cluster-based protocol by dividing available sensor nodes into sets and interacting with each set individually. The shape of an energy can be altered by compressing or expanding it, based on the cluster's configuration. We are comparing the network lifespans of three distinct versions of the LEACH protocol that utilize fuzzy techniques for cluster selection with the lifespan of WSNs generated by a previous version of the protocol.

1. INTRODUCTION

Each Wireless Sensor Network (WSN) consists of multiple sensor nodes and a base station. Limitations exist for the three primary elements of sensors: the communication unit, the processing unit, and the sensing unit [1].

In these networks, sensors communicate processed data collected from the workplace to the base station using a transmitter antenna, considering their individual circumstances and skills. In some Wireless Sensor Networks (WSNs), nodes deteriorate rapidly because of the excessive energy consumption from constantly sending data to the central station. Employing routing protocols, including cluster routing protocols, is a common method to delay this process. These protocols utilize clustering, assigning a node as CH (Cluster Head) for every cluster in the network. Typically, the task of transmitting data to the BS lies with the CHs as stated by [2-4].

Fuzzy logic is increasingly utilized in various fields, including Wireless Sensor Networks (WSN). Lotfi A. Zadeh suggested a method that reaches the correct solution without needing complete problem information (uncertainty) and by depending on human intuition and expertise rather than precise data obtained from fuzzy sets. Each variable in fuzzy logic is assigned a value between zero and one to represent its accuracy, as opposed to the traditional method [5-7].

Wireless sensor networks (WSNs) can be classified based on their intended purpose and environmental conditions. In heterogeneous networks, nodes are dynamic and may move, whereas in homogeneous networks, they are static. Fuzzy logic-based clustering is effective in uniform networks.

Some popular routing strategies are Flooding such as in [6-9]. These networks work effectively in restricted locations but struggle to spread as the number of users grow. Hierarchical routing protocols will serve as the only topic of discussion throughout this study on LEACH and its offshoots. Hierarchical routing wastes less power and extends networks better due to its architecture. This protocol classifies nodes as "special nodes," as well as clusters the network. Cluster heads (CHs) take data from nearby nodes, aggregate it, and then compress it before delivering it to the base station. The CH requires more energy as the other cluster nodes since it provides more services. Rotating a cluster to balance energy loss is usual.

Heinzelman as well as colleagues [10] proposed LEACH, the initial hierarchical routing protocol. LEACH clusters based on sensor node signal strength.

2. RELATED WORKS

The studies investigates the use of Wireless Sensor Networks (WSNs) in industries like logistics, healthcare, smart environments, and smart cities, emphasizing their importance in sensing and processing environmental data. WSNs use common transmission protocols such as Nb-IoT, Lorawan, IEEE 802.11.x, and IEEE 802.15.x to send sensor data in practical IoT scenarios. Sensor networks' reliability is greatly dependent on Medium Access Control (MAC) protocols, namely Carrier Sense Multiple Access with Collision Avoidance (CSMA/CA) and Time-Division Multiple Access (TDMA). Markov chain models have been created to assess the efficiency of various access methods on standard MAC layers such as IEEE 802.11 and 802.15.4. Optimizing transmission protocols is essential for sustaining the efficiency of sensor networks. Improving the effectiveness of clustering algorithms, such as Bayesian and optimal clustering algorithms, can be accomplished by utilizing creative strategies such applying fuzzy logic to the Low Energy Adaptive Clustering Hierarchy (LEACH) protocol. Current methods frequently neglect the practical issues of sensor node operation and do not offer a functional MAC layer. IEEE standards like as IEEE 802.11 analyze MAC layer modeling using analytic models that rely on Markov chains. These models provide information on node behavior and estimate system throughput by considering packet arrival probability and collision rates. Examining the relationship between retransmission conditions.

Table 1 compares various technologies used in Wireless Sensor Networks (WSNs), including IEEE standards, Bayesian algorithms, fuzzy logic, and Markov chain models. These technologies offer advantages like improved efficiency and predictive analysis, but also have limitations like lack of practical sensor node operation considerations and implementation complexity. This helps in selecting suitable solutions for WSN deployments.

Source	Technology	Advantages	Disadvantages	Year
[11]	IEEE Standards (802.11, 802.15.x)	 Perception and analysis of environmental data - Utilization of standard transmission protocols (e.g., IEEE 802.11.x, IEEE 802.15.x) 	 May not address practical aspects of sensor node operation > - Lack of practical MAC layer considerations 	2022
[12]	Bayesian and optimized clustering algorithms	 Improved efficiency of clustering algorithms - Potential enhancement of network performance 	 Limited practical implementation considerations - Complex implementation of fuzzy logic 	2021
[13]	Fuzzy logic applied to LEACH protocol	- Enhanced clustering methodology for CH selection - Utilizes various properties for cluster head selection (e.g., energy, node density, distance)	- Lack of consideration for practical sensor node operation aspects - Complexity increases with additional input parameters	2020
[14], [15]	Analytical models based on Markov chain model	 Insight into node behavior > - Predictive analysis of system throughput based on packet arrival probabilities and collision rates 	 Limited practical implementation considerations - May not fully capture real-world transmission environments 	2019

TABLE I. COMPARATIVE ANALYSIS OF TECHNOLOGIES FOR WIRELESS SENSOR NETWORKS.

3. METHODOLOGY

3.1 Adaptive Clustering Protocol with Low Energy Consumption (LACH)

LEACH requires the implementation of the "CR" cluster routing principle. There is a single coordinator node that receives reports from all sensor groups in the network. During the initialization phase of the LEACH protocol, a cluster head is chosen, and nodes share their data in the steady-state phase. The cluster head requires significant energy due to its role in integrating and transmitting data from nodes in the cluster. The LEACH Protocol alternates clusters periodically to provide uniform power distribution (Eq. 1).

$$T(n) = \begin{cases} \frac{P}{1-p (r \mod 1/P)} & \text{if } n \in G \\ 0 & \text{outherwise} \end{cases}$$
(1)

Round, The current situation is denoted by the variable r in the previously mentioned equation. Group G members are the nodes in the cluster that were not selected as the head in a previous round. If nodes in set G are available to act as cluster heads, set G becomes the cluster head and any residual node energy is directed there. Every node confirms its inclusion in set G at the start of each cycle by comparing its random value, ranging from zero to one, with a probabilistic threshold. Nodes take on leadership of the cluster temporarily when their pseudo-random values fall below a certain threshold, T(n).

Once the heads are chosen, the nodes in a cluster will begin relaying data to them. The Cluster Head (CH) is in charge of gathering and sending data to the base station (BS), where it is merged with other data. Figure 1 displays the flow diagram of the LEACH method.

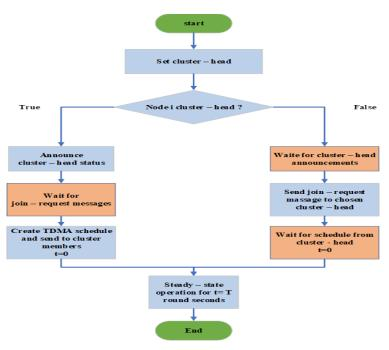


Fig. 1. Flowchart of the LEACH Protocol.

3.2 Fuzzy Logic

Fuzzy logic deviates from traditional binary logic by accommodating ambiguous conditions found in spoken language and other natural contexts. Fuzzy logic uses a Membership Function instead of strict binary logic to indicate that an object belongs to set A based on a single quantity. Lotfi Asker Zadeh introduced the concept of fuzzy sets in 1965. Figures 2 and 3 depict the binary and fuzzy logic representations of the human height range, respectively.

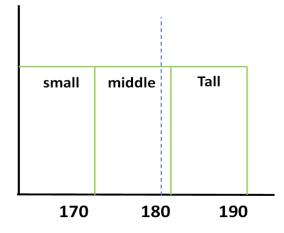


Fig.2. Distances between points in fuzzy and binary logic

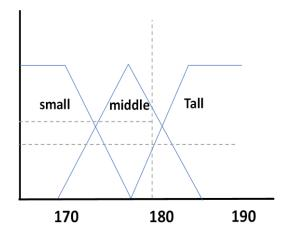


Fig.3. Height intervals in binary and fuzzy logic

A person's height of 179.9 cm falls into the "Middle" category in binary logic because it is below 180 cm and does not qualify as "Tall." As per the measurement rules of fuzzy logic, an individual measuring 179.9 cm can be categorized as belonging to the "Middle" and "Tall" groups.

3.3 Gupta's Fuzzy Logic

Gupta [23] applied fuzzy logic to alter the CH selection criterion of the LEACH Protocol. The fuzzy operation selects the cluster head based on the node's residual energy, density, and centrality, rather than using a random threshold. Below are characteristics of a traditional Mamdani inference-driven fuzzy process.

- 1. Fuzzify the input variables: by incorporating residual energy, density, and node centrality. Develop a member function that evaluates the compatibility of inputs' fuzzy sets.
- 2. Evaluating fuzzy rules: involves assigning fuzzy input variables using the rules and deriving the outcome.
- 3. Aggregated deduced results and rules are produced.
- 4. normalizing or defuzzifying the generated fuzzy values.

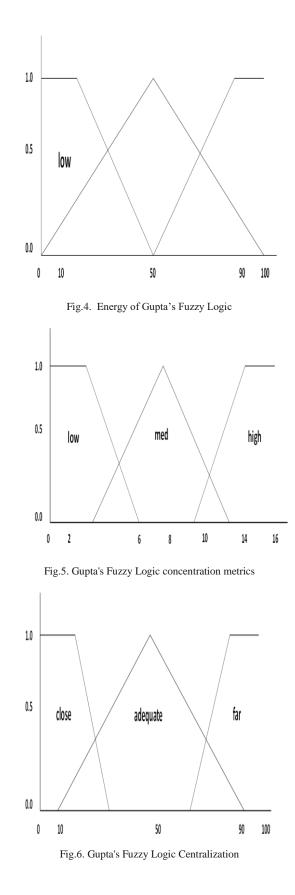
This computation requires the center-of-gravity defuzzification algorithm. Equation 2 displays a comparable equation.

$$COG = \left(\sum \mu_A(X) * X\right) / \sum \mu_A(X) \tag{2}$$

Table 1 displays the input variables (energy, concentration measures, centralized, possibility), while Figures 4, 5, 6, and 7 illustrate the fuzzy set utilized in Gupta's Fuzzy Logic. To determine node density, a square box of 10 meters by 10 meters is drawn with a total span of 20 meters from the central node. The number of vertices within this box is then counted. Gupta's fuzzy logic iteration starts by calculating the probability value of each node. Subsequently, the possibility value is utilized as a criterion for selecting the leaders of each cluster.

Input Variable quantity	Set Possibility Value			
E of N	Modest	Moderate	Ascent	
concentration gradient of N	Modest	Moderate	Ascent	
centralized of N	Modest	Moderate	Ascent	

TABLE II. VARIABLE INPUT, GUPTA'S FL



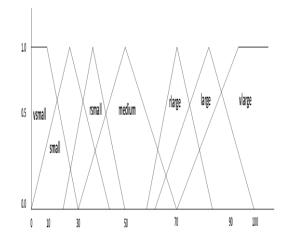


Fig.7. potential application of Gupta's Fuzzy Logic

3.4 CHEF Fuzzy Logic

The CHEF Fuzzy Logic system utilizes the quantity variables and fuzzy groups as presented in Table 2 and Figure 8. A node's centrality is determined by the distances to all other nodes within a specified radius r. Below is an equation that lists the potential values.: (Eq. 3).

$$r = \sqrt{\frac{M}{\pi \, n \, P}} \tag{3}$$

P represents the probability of selecting the cluster head, n is the total number of nodes, and M denotes the sensor space's area.

Variable quantity of Input	Possibility Value of Set		f Set
Energy of Node	little	lock	rise
Centrality of Node	lock	adequate	afar

TABLE III. CHEF'S INPUT VARIABLE

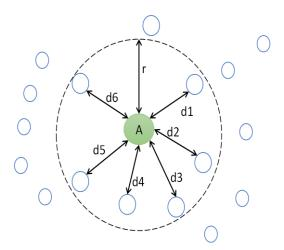


Fig.8. The distances between node A and its neighbors as a function of r.

The CH in CHEF is selected in a manner similar to how it is done in the LEACH Protocol. After selecting a leader, the CH is compared to the probability value of each partner node. The node with the highest value in a cluster gets relocated to the top of the cluster. The LEACH-FL protocol operates similarly to the LEACH protocol. The LEACH Protocol selects the cluster head node by comparing its random number to a random threshold denoted by the symbol T. (n). LEACH-FL selects a cluster head by evaluating a fuzzy probability against T. (n).

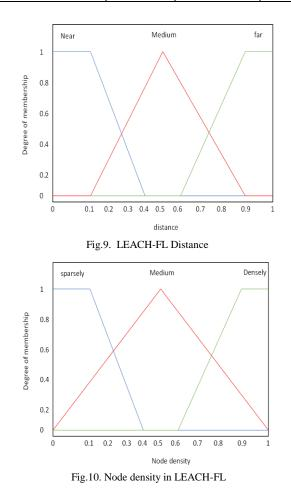
3.5 Fuzzy logic with LEACH

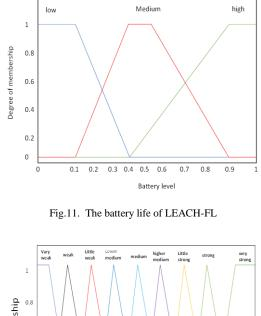
Table 3 and Figures 9, 10, 11, and 12 display the LEACH-fuzzy FL logic input variables, such as (distance, node density, battery level, and probability). Utilize the provided fuzzy set and equation that are provided below to determine the fuzzy probability value.

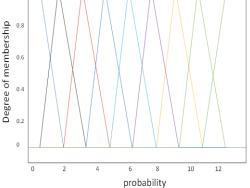
$$Prob.value = (N.Energy) * 2 + (N. density) + (2 - N. Centr)$$

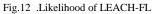
Variable quantity of Input	Possibility Value of Set			
Energy of Node	little (zero)	medium (one)	rise (two)	
Concentration of Node	little (zero)	medium (one)	rise (two)	
Centrality of Node	lock (zero)	adequate (one)	afar (two)	

TABLE IV. ONE INPUT PARAMETER OF LEACH-FL









LEACH-FL effectively performs the same functions as the LEACH Protocol. The LEACH Protocol determines the cluster head by comparing a randomly set threshold to the total number of nodes, T(n). LEACH-FL determines the cluster head by comparing the FL probability of the cluster head with T. This is the method it use to choose the leader.

4. SIMULATION AND RESULTS

Table 4 illustrates the impact of the LEACH Protocol, three distinct FL protocols (Fuzzy Logic of Gupta's, CHEF, and LEACH-Fuzzy Logic), and one more protocol on a Wireless Sensor Network (WSN). This simulation was conducted on the assumption that the beam splitter (BS) would be positioned precisely at the geometric center of the sensor area.

TABLE V. PARAMETERS OF THE EMULATION				
Parameter	Value			
Data Aggregation	5nJ / bit / signal			
Radio equipment's loss of energy	50 nJ / bit			
Dissipation of energy to operate the radio apparatus	$10 \text{pJ/bit/}m^2$			
Multiple-path Transmitter Amplifier Model	0.013 pJ /bit /m ²			
No. of Sensor N	100			
No. of Sens N	100 by 100			
No. of Sens N	50 by 50 (base), 50 by 150 (in the road)			
Initial E	0.5J			

	LEACH Protocol	Gupta	CHEF	LEACH-FL
FND	338	258	365	302
80 percent Alive	374	375	404	376
50 percent Alive	407	410	428	406

TABLE VI. RESULTS OF EMULATION

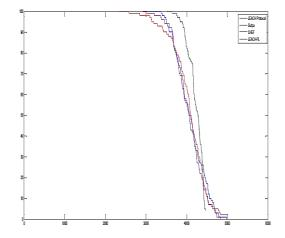


Fig.13. Fuzzy logic was used to find three Results .

The LEACH CHEF algorithm produced the best results when the base station was positioned at the center of a sensor zone, as indicated in Table 5. Our conclusions were based on the outcomes of our comparison.; see Figure 14.

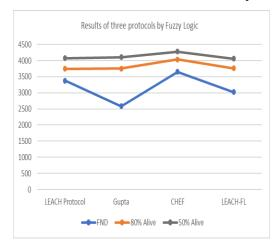


Fig.14. Three protocols via Fuzzy Logic

The defuzzification module determines its values by the centroid methodology, which involves summing up the outcomes of all rules. Our concept is fundamentally rooted in the Mamdani method [24]. Each node in the Wireless Sensor Network (WSN) calculates the probability value (Prob) to be utilized in the Low-Energy Adaptive Clustering Hierarchy (LEACH) algorithm instead of a random integer. During each iteration of the process, nodes with Prob values below the threshold are designated as cluster heads. After evaluating the findings of our model and comparing them to other models, we concluded that our model is superior overall. Figure 15 illustrates the comparison between the first dead node of the suggested model and 50% alive with findings from previous studies.

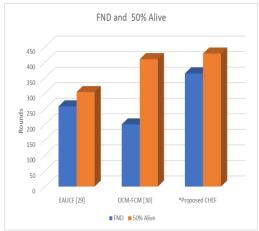


Fig.15. Comparison FND as will as 50% alive for 100 nodes.

CONCLUSIONS

Ultimately, a WSN aims to reduce the network's overall energy footprint while increasing its lifetime. This method proposes a new way to cluster WSNs using FL. Based on the simulation results, CHEF shown the greatest potential for extending the lifetime of a network out of the three Fuzzy Logic protocols examined in this study. By utilizing the LEACH protocol's threshold equation T in a unique way, CHEF is able to adjust the cluster according to the position of the base station (n). The fact that clusters persist after the primary node has been moved has been shown in a number of studies. Consequently, if the base station is situated in an open external zone, both LEACH-FL and Gupta's Fuzzy Logic are likely to fail. Methods to expand fuzzy logic systems in terms of both size and number of nodes will be the focus of our future research. We will also explore alternative tactics and compare them to our methodology to find out whether there are better ways to increase the lifetime of WSN.

5. EASE OF USE

2.1 Selecting a Template

First, confirm that you have the correct template for your paper size. This template has been tailored for output on the A4 paper size. If you are using US letter-sized paper, please close this file and download the Microsoft Word, Letter file.

2.2 Maintaining the Integrity of the Specifications

The template is used to format your paper and style the text. All margins, line spaces, and text fonts are prescribed; please do not alter them. You may note peculiarities. For example, the head margin in this template measures proportionately more than is customary. This measurement and others are deliberate, using specifications that anticipate your paper as one part of the entire proceedings, and not as an independent document. Please do not revise any of the current designations.

6. PREPARE YOUR PAPER BEFORE STYLING

Before you begin to format your paper, first write and save the content as a separate text file. Complete all content and organizational editing before formatting. Please note sections below for more information on proofreading, spelling and grammar.

Keep your text and graphic files separate until after the text has been formatted and styled. Do not use hard tabs, and limit use of hard returns to only one return at the end of a paragraph. Do not add any kind of pagination anywhere in the paper. Do not number text heads-the template will do that for you.

3.1 Abbreviations and Acronyms

Define abbreviations and acronyms the first time they are used in the text, even after they have been defined in the abstract. Abbreviations such as IEEE, SI, MKS, CGS, sc, dc, and rms do not have to be defined. Do not use abbreviations in the title or heads unless they are unavoidable.

3.2 Units

- Use either SI (MKS) or CGS as primary units. (SI units are encouraged.) English units may be used as secondary units (in parentheses). An exception would be the use of English units as identifiers in trade, such as "3.5-inch disk drive".
- Avoid combining SI and CGS units, such as current in amperes and magnetic field in oersteds. This often leads to confusion because equations do not balance dimensionally. If you must use mixed units, clearly state the units for each quantity that you use in an equation.
- Do not mix complete spellings and abbreviations of units: "Wb/m2" or "webers per square meter", not "webers/m2". Spell out units when they appear in text: "... a few henries", not "... a few H".
- Use a zero before decimal points: "0.25", not ".25". Use "cm3", not "cc". (bullet list)

3.3 Equations

The equations are an exception to the prescribed specifications of this template. You will need to determine whether or not your equation should be typed using either the Times New Roman or the Symbol font (please no other font). To create multileveled equations, it may be necessary to treat the equation as a graphic and insert it into the text after your paper is styled.

Number equations consecutively. Equation numbers, within parentheses, are to position flush right, as in (1), using a right tab stop. To make your equations more compact, you may use the solidus (/), the exp function, or appropriate exponents. Italicize Roman symbols for quantities and variables, but not Greek symbols. Use a long dash rather than a hyphen for a minus sign. Punctuate equations with commas or periods when they are part of a sentence, as in:

$$a+b = \gamma \tag{1}$$

Note that the equation is centered using a center tab stop. Be sure that the symbols in your equation have been defined before or immediately following the equation. Use "(1)", not "Eq. (1)" or "equation (1)", except at the beginning of a sentence: "Equation (1) is \ldots "

3.4 Some Common Mistakes

- The word "data" is plural, not singular.
- The subscript for the permeability of vacuum μ_0 , and other common scientific constants, is zero with subscript formatting, not a lowercase letter "o".
- In American English, commas, semicolons, periods, question and exclamation marks are located within quotation marks only when a complete thought or name is cited, such as a title or full quotation. When quotation marks are used, instead of a bold or italic typeface, to highlight a word or phrase, punctuation should appear outside of the quotation marks. A parenthetical phrase or statement at the end of a sentence is punctuated outside of the closing parenthesis (like this). (A parenthetical sentence is punctuated within the parentheses.)
- A graph within a graph is an "inset", not an "insert". The word alternatively is preferred to the word "alternately" (unless you really mean something that alternates).
- Do not use the word "essentially" to mean "approximately" or "effectively".
- In your paper title, if the words "that uses" can accurately replace the word "using", capitalize the "u"; if not, keep using lower-cased.

- Be aware of the different meanings of the homophones "affect" and "effect", "complement" and "compliment", "discrete", "principal" and "principle".
- Do not confuse "imply" and "infer".
- The prefix "non" is not a word; it should be joined to the word it modifies, usually without a hyphen.
- There is no period after the "et" in the Latin abbreviation "et al.".
- The abbreviation "i.e." means "that is", and the abbreviation "e.g." means "for example".

An excellent style manual for science writers is [7].

7. USING THE TEMPLATE

After the text edit has been completed, the paper is ready for the template. Duplicate the template file by using the Save As command, and use the naming convention prescribed by your conference for the name of your paper. In this newly created file, highlight all of the contents and import your prepared text file. You are now ready to style your paper; use the scroll down window on the left of the MS Word Formatting toolbar.

4.1 Authors and Affiliations

The template is designed for, but not limited to, six authors. A minimum of one author is required for all conference articles. Author names should be listed starting from left to right and then moving down to the next line. This is the author sequence that will be used in future citations and by indexing services. Names should not be listed in columns nor group by affiliation. Please keep your affiliations as succinct as possible (for example, do not differentiate among departments of the same organization). For papers with more than six authors: Add author names horizontally, then start a new line and add the rest of the authors.

The authors are required to provide an identifier like profile link for (Orcid, Google Scholar, Researchgate, LinkedIn, Etc.). To change the link in researcher id icon please follow the steps below:

- 1- Select the picture
- 2- On ribbon, on the Insert tab, select Link.
- 3- In the Insert Hyperlink box, type or paste your link in the Address box.

4.2 Identify the Headings


Headings, or heads, are organizational devices that guide the reader through your paper. There are two types: component heads and text heads.

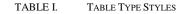
Component heads identify the different components of your paper and are not topically subordinate to each other. Examples include Acknowledgments and References and, for these, the correct style to use is "Heading 2" or Formatting of (Times new roman, size 11, bold). Use "figure caption" for your Figure captions, and "table head" for your table title. Run-in heads, such as "Abstract", will require you to apply a style in addition to the style provided by the drop down menu to differentiate the head from the text.

Text heads organize the topics on a relational, hierarchical basis. For example, the paper title is the primary text head because all subsequent material relates and elaborates on this one topic. If there are two or more sub-topics, the next level head (uppercase Roman numerals) should be used and, conversely, if there are not at least two sub-topics, then no subheads should be introduced. Styles named "Heading 1", "Heading 2", "Heading 3", and "Heading 4" are prescribed.

4.3 Figures and Tables

Positioning Figures and Tables: Place figures and tables at the center. Figure captions should be below the figures; table heads should appear above the tables. Insert figures and tables after they are cited in the text. Use the abbreviation "Figure 1", even at the beginning of a sentence.





a. Sample of a Table footnote. (Table footnote)

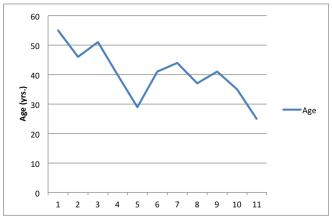


Fig. 1. Example of a figure caption. (figure caption)

Figure Labels: Use 8 point Times New Roman for Figure labels. Use words rather than symbols or abbreviations when writing Figure axis labels to avoid confusing the reader. As an example, write the quantity "Magnetization", or "Magnetization, M", not just "M". If including units in the label, present them within parentheses. Do not label axes only with units. In the example, write "Magnetization (A/m)" or "Magnetization $\{A[m(1)]\}$ ", not just "A/m". Do not label axes with a ratio of quantities and units. For example, write "Temperature (K)", not "Temperature/K".

Conflicts Of Interest

The authors should pledge that they don't have any conflict of interest in regards of their research. If there are no conflict of interest then authors can declare the following "The authors declare no conflicts of interest".

Funding

The funding section of your journal paper template should provide a concise and transparent declaration of the financial support received to carry out the research presented in your paper.

Acknowledgment

The preferred spelling of the word "acknowledgment" in America is without an "e" after the "g". Avoid the stilted expression "one of us (R. B. G.) thanks ...". Instead, try "R. B. G. thanks...". Put sponsor acknowledgments in the unnumbered footnote on the first page.

References

This journal follows the IEEE bibliography style. The template will number citations consecutively within brackets [1]. The sentence punctuation follows the bracket [2]. Refer simply to the reference number, as in [3]—do not use "Ref. [3]" or "reference [3]" except at the beginning of a sentence: "Reference [3] was the first ..."

Number footnotes separately in superscripts. Place the actual footnote at the bottom of the page in which it was cited. Do not put footnotes in the abstract or reference list. Use letters for table footnotes.

Unless there are six authors or more give all authors' names; do not use "et al.". Papers that have not been published, even if they have been submitted for publication, should be cited as "unpublished" [4]. Papers that have been accepted for

publication should be cited as "in press" [5]. Capitalize only the first word in a paper title, except for proper nouns and element symbols.

For papers published in translation journals, please give the English citation first, followed by the original foreign-language citation [6].

- [1] G. Eason, B. Noble, and I. N. Sneddon, "On certain integrals of Lipschitz-Hankel type involving products of Bessel functions," Phil. Trans. Roy. Soc. London, vol. A247, pp. 529–551, April 1955. (*references*)
- [2] J. Clerk Maxwell, A Treatise on Electricity and Magnetism, 3rd ed., vol. 2. Oxford: Clarendon, 1892, pp.68–73.
- [3] I. S. Jacobs and C. P. Bean, "Fine particles, thin films and exchange anisotropy," in Magnetism, vol. III, G. T. Rado and H. Suhl, Eds. New York: Academic, 1963, pp. 271–350.
- [4] K. Elissa, "Title of paper if known," unpublished.
- [5] R. Nicole, "Title of paper with only first word capitalized," J. Name Stand. Abbrev., in press.
- [6] Y. Yorozu, M. Hirano, K. Oka, and Y. Tagawa, "Electron spectroscopy studies on magneto-optical media and plastic substrate interface," IEEE Transl. J. Magn. Japan, vol. 2, pp. 740–741, August 1987 [Digests 9th Annual Conf. Magnetics Japan, p. 301, 1982].
- [7] M. Young, The Technical Writer's Handbook. Mill Valley, CA: University Science, 1989.